Regional Morning Notes

COMPANY UPDATE

ComfortDelGro Corporation (CD SP)

Riding Strong Into 2024

CD's taxi commission rate has been raised from 5% to 7% from 1 Jan 24, largely in line with our expectations. However, CD has also perpetuated its 10% taxi rental rebates from 2024 onwards which was a slight negative surprise. SBST's Seletar bus package has been put up for tender and we expect it be retained given SBST's incumbency advantage. With CD's decent 4.2% dividend yield, we maintain BUY with a slightly lower target price of S\$1.66 (S\$1.69 previously).

WHAT'S NEW

- Change to taxi commission rates and permanent rental rebates. In response to higher operating costs, we understand that ComfortDelgro (CD) has increased its 5% online- and phone-booked taxi ride commission rates from 5% to 7% starting 1 Jan 24. To help taxi drivers cope with higher costs, CD also announced that the 10% taxi rental rebate has been made permanent from the same date, while commission charges from Jan-Mar 24 for trips priced S\$9 and below would be temporarily waived.
- No major surprise. As mentioned in our previous reports, the changes were largely in line with our expectations. To recap, we did not expect any near-term changes to the 10% daily taxi rental rebates given that CD's daily taxi rentals are almost double that of peers. However, we did not expect the 10% rental rebates to become permanent from 2024 onwards and expected a reduction sometime in 2H24/2025. For CD's 5% taxi commission rate, we expected potential upward revisions in 2024 as it was lower than that of major competitors like Grab (variable between -10% to 25% depending on distance to passenger pick-up) and GoJek (10% till end-24, 15% thereafter). Based on our estimates, every 1% increase in CD's taxi commission rate will raise our 2024 taxi core operating profit and overall annual net profit estimates by around 4-5% and 2-3% respectively.
- Another one up for grabs. It was announced in 4Q23 that CD's subsidiary, SBS Transit (SBST), has its Seletar bus package up for tender by the Land Transport Authority. The contract was originally scheduled to run from Mar 18 to Mar 23, but was extended by two years to Mar 25. The tender is set to close on 29 Feb 24 and expected to be awarded sometime in 3Q24. Looking at the results of the previous tenders for the Bukit Merah and Jurong West bus packages, we reckon that SBST is likely to retain its Seletar bus package, given that price was a major factor in the decision-making process. As SBST currently operates the Seletar bus package, existing economies of scale would likely translate to cost efficiencies for SBST, resulting in lower operating costs and the ability to bid more competitively. Therefore, as our base case, we expect SBST to win the tender for its Seletar bus package, albeit at lower operating margins. Assuming the loss of the contract, we expect a 9M25 PATMI loss of around S\$3-4m.

KEY FINANCIALS

Year to 31 Dec (S\$m)	2021	2022	2023F	2024F	2025F
Net turnover	3,503	3,781	3,902	4,044	4,153
EBITDA	576	627	636	721	779
Operating profit	200	270	272	350	397
Net profit (rep./act.)	120	173	183	234	266
Net profit (adj.)	120	137	183	234	266
EPS (S\$ cent)	5.5	6.3	8.4	10.8	12.3
PE (x)	25.7	22.5	16.8	13.2	11.6
P/B (x)	1.1	1.2	1.2	1.1	1.1
EV/EBITDA (x)	4.8	4.4	4.3	3.8	3.5
Dividend yield (%)	3.0	6.0	4.2	5.6	6.3
Net margin (%)	3.4	4.6	4.7	5.8	6.4
Net debt/(cash) to equity (%)	(21.6)	(26.3)	(26.8)	(30.1)	(34.2)
Interest cover (x)	51.0	47.2	36.3	41.1	53.3
ROE (%)	4.5	6.6	7.0	8.8	9.8
Consensus net profit	-	-	174	203	270
UOBKH/Consensus (x)	-	-	1.05	1.15	0.99

Source: ComfortDelGro Corporation, Bloomberg, UOB Kay Hian

BUY

(Maintained)

Share Price	S\$1.42
Target Price	S\$1.66
Upside	+16.9%
(Previous TP	S\$1.69)

COMPANY DESCRIPTION

ComfortDelGro is the world's second largest public listed passenger land transport company with a total fleet size of c43,000 vehicles. ComfortDelGro's businesses include bus, taxi, rail, car rental & leasing, automotive engineering, maintenance services.

STOCK DATA

GICS sector			Inc	dustrials
Bloomberg tic	ker:			CD SP
Shares issued	l (m):			2,165.7
Market cap (S	\$m):			3,075.3
Market cap (US\$m):			2,309.3	
3-mth avg dail	ly t'over	(US\$m):		6.0
Price Perform	ance (%))		
52-week high/low	V		S\$1.4	13/S\$1.02
1mth 3m	nth 6	omth	1yr	YTD

1mth	3mth	6mth	1yr	YTD
5.2	6.8	18.3	17.8	1.4
Major Sha	reholder	S		%
-				-
-				-
-				-
FY24 NAV/S	Share (S\$)			1.24
FY24 Net Ca	ash/Share	(S\$)		0.37

PRICE CHART



Source: Bloomberg

ANALYST(S)

Llelleythan Tan Yi Rong

+65 6590 6624

yirong@uobkayhian.com

Heidi Mo

+65 6590 6630

heidimo@uobkayhian.com

UOBKayHian

Regional Morning Notes

• Higher public transport fares. As a recap, bus and train fares in Singapore have increased by up to 7.0% starting 23 Dec 23, following the Public Transport Council's (PTC) annual fare review. Despite being more than double 2022's 2.9% hike, the upcoming fare hike is only a portion of the maximum allowable fare adjustment of 22.6%. It is expected that the remaining 15.6% would be deferred to future annual fare review exercises, implying further fare adjustments in 2024-25. According to the PTC, CD's 74.4%-owned subsidiary, SBST, is set to experience a S\$20.9m increase in annual revenue. Given that there are no incremental operating costs with the fare hike, we reckon that this would lead to higher margins for CD's public transport segment and flow straight to the bottom line. Based on our estimates, the upcoming fare hike would increase in net profit into our estimates.

STOCK IMPACT

- Public transport: Margin expansion to continue into 1H24. With 30% of CD's UK bus contracts expected to undergo cost indexation within the next two quarters, we reckon that there would be margin expansion moving into 4Q23/1H24, boosting segmental profitability. Also, given increasingly rational competition post-COVID-19 in the UK, 10% of CD's UK bus contracts were renewed at healthier margins in 3Q23 and we expect the same for upcoming contract renewals in 4Q23. Overall, we estimate 2023 segmental annual revenue and core operating profit at S\$2,973m (+3.0% yoy) and S\$122m (stable yoy) respectively, driven by a strong 4Q23. For 4Q23, we expect segmental revenue (+6.1% yoy, +5.3% qoq) and core operating profit (+142.5% yoy, +12.8% qoq) to surge higher, backed by favourable tailwinds.
- Taxi: Strong growth ahead. For 2023, we estimate taxi annual revenue and core operating profit of \$\$578m (+4.2% yoy) and \$\$104m (+49.5% yoy) respectively, driven by the recently implemented platform fees and lower daily rental rebates in 2H23. Like the public transport segment, we expect 4Q23 taxi revenue (+6.9% yoy, +3.2% qoq) and core operating profit (+38.9% yoy, +15.5% qoq) to surge higher. Based on our estimates, every 1% increase in CD's taxi commission rate would raise our 2024 annual taxi core operating profit by around 4-5% and our 2024 overall annual net profit estimates by 2-3%. For 2024, we expect taxi annual revenue and core operating profit of \$\$608m (+5.2% yoy) and \$\$134m (+28.6% yoy) respectively.

EARNINGS REVISION/RISK

- We keep our 2023 PATMI estimates unchanged while making slight downward adjustments to our 2024-25 PATMI forecasts by 2%. Despite increased profit contributions from the two percentage increases in taxi commission rates, we cut our 2024-25 earnings as we increase both our 2024-25 daily taxi rental rebate assumptions to 10% respectively (5% and 0% previously), given that we initially expected a reduction in rental rebates in 2H24/2025 as mentioned earlier.
- Our new 2023/24/25 PATMI forecasts are S\$182.8m (unchanged), S\$233.6m (S\$238.4m previously) and S\$266.5m (S\$270.3m previously) respectively.

VALUATION/RECOMMENDATION

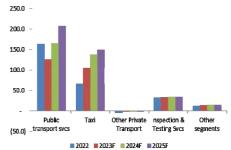
- Maintain BUY with a lower PE-based target price of S\$1.66 (S\$1.69 previously), pegged to the same 15x 2024F PE, CD's average long-term PE.
- With improving fundamentals, a decent 4.2% dividend yield and a robust balance sheet, we
 reckon that most negatives have already been priced in. Despite the recent strong share
 price performance, we opine that there is still much potential upside at current price levels.
 Backed by upcoming favourable tailwinds, we reckon that better sequential earnings
 improvement for CD for 4Q23/1Q24 would help support share price performance in 1H24.

SHARE PRICE CATALYST(S)

- Bus tender contract wins.
- · Earnings-accretive overseas acquisitions.
- Increase in taxi commission rates.

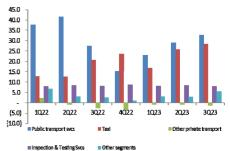
Thursday, 11 January 2024

SEGMENTAL ANNUAL OPERATING PROFIT FORECASTS (S\$M)



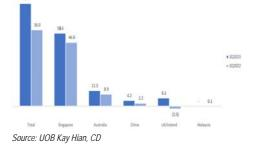
Source: UOB Kav Hian. CD



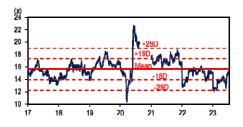


Source: UOB Kay Hian, CD

GEOGRAPHICAL OPERATING PROFIT FOR 3Q23/3Q22 (S\$M)



HISTORICAL FORWARD PE RATIO



Source: UOB Kay Hian, Bloomberg

UOBKayHian

Regional Morning Notes

Thursday, 11 January 2024

PROFIT & LOSS				
Year to 31 Dec (S\$m)	2022	2023F	2024F	2025F
Net turnover	3,780.8	3,902.4	4,044.4	4,153.2
EBITDA	627.2	635.7	721.3	778.9
Deprec. & amort.	357.2	363.4	371.7	382.2
EBIT	270.0	272.2	349.6	396.8
Total other non-operating income	15.2	23.2	23.2	23.2
Associate contributions	0.8	0.8	0.8	0.8
Net interest income/(expense)	(13.3)	(17.5)	(17.5)	(14.6)
Pre-tax profit	272.7	278.7	356.1	406.2
Тах	(54.2)	(50.2)	(64.1)	(73.1)
Minorities	(45.4)	(45.7)	(58.4)	(66.6)
Net profit	173.1	182.8	233.6	266.5
Net profit (adj.)	136.8	182.8	233.6	266.5

CASH FLOW				
Year to 31 Dec (S\$m)	2022	2023F	2024F	2025F
Operating	602.3	494.7	611.8	663.4
Pre-tax profit	272.7	278.7	356.1	406.2
Тах	(79.9)	(50.2)	(64.1)	(73.1)
Deprec. & amort.	357.2	363.4	371.7	382.2
Associates	0.0	0.0	0.0	0.0
Working capital changes	(71.6)	136.8	73.5	(78.9)
Non-cash items	(6.7)	(5.7)	(5.7)	(8.6)
Other operating cashflows	130.6	(228.4)	(119.7)	35.7
Investing	(251.0)	(284.8)	(284.8)	(284.8)
Capex (growth)	(302.4)	(300.0)	(300.0)	(300.0)
Investments	(42.1)	0.0	0.0	0.0
Proceeds from sale of assets	80.1	0.0	0.0	0.0
Others	13.4	15.2	15.2	15.2
Financing	(274.7)	(181.1)	(224.4)	(243.2)
Dividend payments	(171.3)	(163.6)	(206.9)	(228.6)
Issue of shares	(1.7)	0.0	0.0	0.0
Proceeds from borrowings	2,468.2	0.0	0.0	0.0
Loan repayment	(2,518.3)	0.0	0.0	0.0
Others/interest paid	(51.6)	(17.5)	(17.5)	(14.6)
Net cash inflow (outflow)	76.6	28.8	102.5	135.5
Beginning cash & cash equivalent	919.1	967.0	995.8	1,098.4
Changes due to forex impact	(28.7)	0.0	0.0	0.0
Ending cash & cash equivalent	967.0	995.8	1,098.4	1,233.8

BALANCE SHEET				
Year to 31 Dec (S\$m)	2022	2023F	2024F	2025F
Fixed assets	2,038.4	1,975.0	1,903.2	1,821.1
Other LT assets	1,017.7	1,025.7	1,033.7	1,041.7
Cash/ST investment	967.0	995.8	1,098.4	1,233.8
Other current assets	677.7	699.5	722.3	740.3
Total assets	4,700.8	4,695.9	4,757.6	4,836.9
ST debt	26.8	26.8	26.8	26.8
Other current liabilities	1,014.0	944.1	920.8	895.5
LT debt	265.4	265.4	265.4	265.4
Other LT liabilities	395.2	395.2	395.2	395.2
Shareholders' equity	2,568.9	2,621.7	2,681.9	2,753.3
Minority interest	430.5	442.7	467.6	500.7
Total liabilities & equity	4,700.8	4,695.9	4,757.6	4,836.9

KEY METRICS

Year to 31 Dec (%)	2022	2023F	2024F	2025F
Profitability				
EBITDA margin	16.6	16.3	17.8	18.8
Pre-tax margin	7.2	7.1	8.8	9.8
Net margin	4.6	4.7	5.8	6.4
ROA	3.6	3.9	4.9	5.6
ROE	6.6	7.0	8.8	9.8
Growth				
Turnover	7.9	3.2	3.6	2.7
EBITDA	8.9	1.4	13.5	8.0
Pre-tax profit	40.1	2.2	27.7	14.1
Net profit	44.4	5.6	27.7	14.1
Net profit (adj.)	14.1	33.7	27.7	14.1
EPS	14.1	33.7	27.7	14.1
Leverage				
Debt to total capital	8.9	8.7	8.5	8.2
Debt to equity	11.4	11.1	10.9	10.6
Net debt/(cash) to equity	(26.3)	(26.8)	(30.1)	(34.2)
Interest cover (x)	47.2	36.3	41.1	53.3



Regional Morning Notes

Thursday, 11 January 2024

Disclosures/Disclaimers

This report is prepared by UOB Kay Hian Private Limited ("UOBKH"), which is a holder of a capital markets services licence and an exempt financial adviser in Singapore.

This report is provided for information only and is not an offer or a solicitation to deal in securities or to enter into any legal relations, nor an advice or a recommendation with respect to such securities.

This report is prepared for general circulation. It does not have regard to the specific investment objectives, financial situation and the particular needs of any recipient hereof. Advice should be sought from a financial adviser regarding the suitability of the investment product, taking into account the specific investment objectives, financial situation or particular needs of any person in receipt of the recommendation, before the person makes a commitment to purchase the investment product.

This report is confidential. This report may not be published, circulated, reproduced or distributed in whole or in part by any recipient of this report to any other person without the prior written consent of UOBKH. This report is not directed to or intended for distribution to or use by any person or any entity who is a citizen or resident of or located in any locality, state, country or any other jurisdiction as UOBKH may determine in its absolute discretion, where the distribution, publication, availability or use of this report would be contrary to applicable law or would subject UOBKH and its connected persons (as defined in the Financial Advisers Act, Chapter 110 of Singapore) to any registration, licensing or other requirements within such jurisdiction.

The information or views in the report ("Information") has been obtained or derived from sources believed by UOBKH to be reliable. However, UOBKH makes no representation as to the accuracy or completeness of such sources or the Information and UOBKH accepts no liability whatsoever for any loss or damage arising from the use of or reliance on the Information. UOBKH and its connected persons may have issued other reports expressing views different from the Information and all views expressed in all reports of UOBKH and its connected persons are subject to change without notice. UOBKH reserves the right to act upon or use the Information at any time, including before its publication herein.

Except as otherwise indicated below, (1) UOBKH, its connected persons and its officers, employees and representatives may, to the extent permitted by law, transact with, perform or provide broking, underwriting, corporate finance-related or other services for or solicit business from, the subject corporation(s) referred to in this report; (2) UOBKH, its connected persons and its officers, employees and representatives may also, to the extent permitted by law, transact with, perform or provide broking or other services for or solicit business from, other persons in respect of dealings in the securities referred to in this report or other investments related thereto; (3) the officers, employees and representatives of UOBKH may also serve on the board of directors or in trustee positions with the subject corporation(s) referred to in this report. (All of the foregoing is hereafter referred to as the "Subject Business"); and (4) UOBKH may otherwise have an interest (including a proprietary interest) in the subject corporation(s) referred to in this report.

As of the date of this report, no analyst responsible for any of the content in this report has any proprietary position or material interest in the securities of the corporation(s) which are referred to in the content they respectively author or are otherwise responsible for.

IMPORTANT DISCLOSURES FOR U.S. PERSONS

This research report was prepared by UOBKH, a company authorized, as noted above, to engage in securities activities in Singapore. UOBKH is not a registered broker-dealer in the United States and, therefore, is not subject to U.S. rules regarding the preparation of research reports and the independence of research analysts. This research report is provided for distribution by UOBKH (whether directly or through its US registered broker dealer affiliate named below) to "major U.S. institutional investors" in reliance on the exemption from registration provided by Rule 15a-6 of the U.S. Securities Exchange Act of 1934, as amended (the "Exchange Act"). All US persons that receive this document by way of distribution from or which they regard as being from UOBKH by their acceptance thereof represent and agree that they are a major institutional investor and understand the risks involved in executing transactions in securities.

Any U.S. recipient of this research report wishing to effect any transaction to buy or sell securities or related financial instruments based on the information provided in this research report should do so only through UOB Kay Hian (U.S.) Inc ("UOBKHUS"), a registered brokerdealer in the United States. Under no circumstances should any recipient of this research report effect any transaction to buy or sell securities or related financial instruments through UOBKH.

UOBKHUS accepts responsibility for the contents of this research report, subject to the terms set out below, to the extent that it is delivered to and intended to be received by a U.S. person other than a major U.S. institutional investor.

The analyst whose name appears in this research report is not registered or qualified as a research analyst with the Financial Industry Regulatory Authority ("FINRA") and may not be an associated person of UOBKHUS and, therefore, may not be subject to applicable restrictions under FINRA Rules on communications with a subject company, public appearances and trading securities held by a research analyst account.

UOBKayHian

Regional Morning <u>Notes</u>

Thursday, 11 January 2024

Analyst Certification/Regulation AC

Each research analyst of UOBKH who produced this report hereby certifies that (1) the views expressed in this report accurately reflect his/her personal views about all of the subject corporation(s) and securities in this report; (2) the report was produced independently by him/her; (3) he/she does not carry out, whether for himself/herself or on behalf of UOBKH or any other person, any of the Subject Business involving any of the subject corporation(s) or securities referred to in this report; and (4) he/she has not received and will not receive any compensation that is directly or indirectly related or linked to the recommendations or views expressed in this report or to any sales, trading, dealing or corporate finance advisory services or transaction in respect of the securities in this report. However, the compensation received by each such research analyst is based upon various factors, including UOBKH's total revenues, a portion of which are generated from UOBKH's business of dealing in securities.

Reports are distributed in the respective countries by the respective entities and are subject to the additional restrictions listed in the following table.

General	This report is not intended for distribution, publication to or use by any person or entity who is a citizen or resident of or located in any country or jurisdiction where the distribution, publication or use of this report would be contrary to applicable law or regulation.
Hong Kong	This report is distributed in Hong Kong by UOB Kay Hian (Hong Kong) Limited ("UOBKHHK"), which is regulated by the Securities and Futures Commission of Hong Kong. Neither the analyst(s) preparing this report nor his associate, has trading and financial interest and relevant relationship specified under Para. 16.4 of Code of Conduct in the listed corporation covered in this report. UOBKHHK does not have financial interests and business relationship specified under Para. 16.5 of Code of Conduct with the listed corporation covered in this report. UOBKHHK does not have financial interests and business relationship specified under Para. 16.5 of Code of Conduct with the listed corporation covered in this report. Where the report is distributed in Hong Kong and contains research analyses or reports from a foreign research house, please note: (i) recipients of the analyses or reports are to contact UOBKHHK (and not the relevant foreign research house) in Hong Kong in respect of any matters arising from, or in connection with, the analysis or report; and (ii) to the extent that the analyses or reports are delivered to and intended to be received by any person in Hong Kong who is not a professional investor, or institutional investor, UOBKHHK accepts legal responsibility for the contents of the analyses or reports only to the extent required by law.
Indonesia	This report is distributed in Indonesia by PT UOB Kay Hian Sekuritas, which is regulated by Financial Services Authority of Indonesia ("OJK"). Where the report is distributed in Indonesia and contains research analyses or reports from a foreign research house, please note recipients of the analyses or reports are to contact PT UOBKH (and not the relevant foreign research house) in Indonesia in respect of any matters arising from, or in connection with, the analysis or report.
Malaysia	Where the report is distributed in Malaysia and contains research analyses or reports from a foreign research house, the recipients of the analyses or reports are to contact UOBKHM (and not the relevant foreign research house) in Malaysia, at +603-21471988, in respect of any matters arising from, or in connection with, the analysis or report as UOBKHM is the registered person under CMSA to distribute any research analyses in Malaysia.
Singapore	This report is distributed in Singapore by UOB Kay Hian Private Limited ("UOBKH"), which is a holder of a capital markets services licence and an exempt financial adviser regulated by the Monetary Authority of Singapore.Where the report is distributed in Singapore and contains research analyses or reports from a foreign research house, please note: (i) recipients of the analyses or reports are to contact UOBKH (and not the relevant foreign research house) in Singapore in respect of any matters arising from, or in connection with, the analysis or report; and (ii) to the extent that the analyses or reports are delivered to and intended to be received by any person in Singapore who is not an accredited investor, expert investor or institutional investor, UOBKH accepts legal responsibility for the contents of the analyses or reports only to the extent required by law.
Thailand	This report is distributed in Thailand by UOB Kay Hian Securities (Thailand) Public Company Limited, which is regulated by the Securities and Exchange Commission of Thailand.
United Kingdom	This report is being distributed in the UK by UOB Kay Hian (U.K.) Limited, which is an authorised person in the meaning of the Financial Services and Markets Act and is regulated by The Financial Conduct Authority. Research distributed in the UK is intended only for institutional clients.
United States of America ('U.S.')	This report cannot be distributed into the U.S. or to any U.S. person or entity except in compliance with applicable U.S. laws and regulations. It is being distributed in the U.S. by UOB Kay Hian (US) Inc, which accepts responsibility for its contents. Any U.S. person or entity receiving this report and wishing to effect transactions in any securities referred to in the report should contact UOB Kay Hian (US) Inc. directly.

Copyright 2024, UOB Kay Hian Pte Ltd. All rights reserved.

http://research.uobkayhian.com

RCB Regn. No. 197000447W