
CGSCIMB







January 4, 2024 - 1:34 PM

ADD (no change)

Consensus ratings*: Buy 7	Hold 1 Sell 1
Current price:	S\$0.115
Target price:	S\$0.19
Previous target:	S\$0.19
Up/downside:	65.2%
CGS-CIMB / Consensus:	11.8%
Reuters:	SEAT.SI
Bloomberg:	STM SP
Market cap:	US\$5,906m
	S\$7,845m
Average daily turnover:	US\$20.50m
	S\$27.73m
Current shares o/s	68,237m
Free float: *Source: Bloomberg	64.5%

Key financial forecasts

	Dec-23F	Dec-24F	Dec-25F
Net Profit (S\$m)	(250.8)	256.0	659.7
Core EPS (S\$)	(0.004)	0.004	0.010
Core EPS Growth	(92%)		158%
FD Core P/E (x)	NA	30.66	11.89
Recurring ROE	(4.16%)	3.04%	7.44%
P/BV (x)	0.95	0.92	0.85
DPS (S\$)	-	-	-
Dividend Yield	0%	0%	0%



		Source:	Bloomberg
Price performance	1M	3 <i>M</i>	12M
Absolute (%)	12.7	-11.5	-16.1
Relative (%)	9.2	-11.7	-14.7
Major charabaldara			0/ hold

Major shareholders	% held
Temasek	35.5

Analyst(s)

LIM Siew Khee T (65) 6210 8664 E siewkhee.lim@cgs-cimb.com

Seatrium Ltd

Project cancelled, but still an Add

- We estimate FY24F EBIT impact of Equinor and BP's cancelled 1,260MW offshore wind farm substation Empire Wind 2 (EW2) at S\$20m-30m in total.
- Empire Wind 1 (810MW), the other offshore wind farm substation that was awarded together with EW 2, escaped the axe, with work started in 4Q23.
- We anticipate negative knee-jerk share price reaction, although the cancelled contract of S\$250m-300m only forms 1.5% of its S\$18.3bn orderbook.
- We keep our Add call and TP of S\$0.19.

Macro factors caused cancellation

- Equinor and BP announced an agreement with the New York State Energy Research and Development Authority (NYSERDA) to terminate the Offshore Wind Renewable Energy Certificate (OREC) Agreement for EW2, an offshore wind farm substation in the US with potential generative capacity of 1,260MW. The key reason cited for cancellation was significant macroeconomic conditions, which we believe to be higher inflation, increased interest costs and supply chain impact, as a result of Covid-19-related disruptions and the Russia-Ukraine war. STM was affected accordingly and announced that its contract to build EW2 (contract value of more than S\$250m) is being cancelled.
- Seatrium (STM) was awarded two offshore windfarm substation platforms (Empire Wind 1 and Empire Wind 2) by Equinor and BP in May 23. In Oct 23, we published a report on the decision by New York Public Service Commission (PSC) to reject an appeal to adjust prices in its power purchase agreements to incorporate inflation and other supply chain factors for 4 proposed offshore wind projects, including EW1 and 2. However, we believe Equinor/BP did not fully factor in the potential impact of a cancellation at that time.
- Construction work on the EW2 was expected to commence only in Jun 24, with minimal engineering work performed to date. STM said that it will avail construction capacity set aside for this project to other projects in the pipeline. The contract is structured on progressive payment milestones and payment for the work performed to date has been received, resulting in neutral project cashflow.
- We estimate EW2's cancellation to reduce our FY24-26F EBIT by S\$20m-30m in total, or c.S\$7m-8m p.a. assuming high-single-digit EBIT margin of 7-8%.

Empire Wind 1 safe

- We believe 10-15% of EW1 has been completed as work started in 4Q23. The project is now due for delivery in 2026F.
- We understand from STM that construction of other offshore substations include Orsted's Greater Changhua 2b and 4 offshore wind farms in Taiwan (clinched by Keppel Offshore and Marine in Jan 2023), which struck steel in Aug 2023. The project is due for delivery in 2025F.

1.5% impact on order book

- We estimate the cancelled contract forms about 1.5% of STM's S\$18.3bn order book. Although it is not big, we think any cancellation will negatively impact the share price.
- We would look to buy on share price weakness as we still project c.S\$7bn of new order wins for 2024F, with high likelihood of awards from Petrobras and TenneT.
- Investor communication of post-merger cost savings between Sembcorp Marine and Keppel Offshore Marine could be a key catalyst. Other catalysts include securing one or two orders for jack-up rigs from national oil companies (NOC) as well as turning profitable by FY24F. Downside risks: order cancellations impacting revenue recognition, and project cost overruns impacting profitability.
- Reiterate Add as STM is the only offshore and marine proxy in ASEAN and it has a sizeable c.S\$18bn order book with a path towards profitability as loss-making legacy projects are gradually completed by 1H24F. We retain our TP of S\$0.19, still based on 1.5x CY24F P/BV, its 7-year average valuation.
- We understand from STM that its other offshore substation construction projects include Orsted's Greater Changhua 2b and 4 offshore wind farms in Taiwan (clinched by Keppel Offshore and Marine in Jan 2023), which struck steel in Aug 2023. The project is due for delivery in 2025F. See offshore projects on page 2.



Figure 1 : STM offshore wind projects in order book							
Project	Client	Contract Value	Due Date				
DolWin 5	TenneT	S\$560m	2024				
Offshore Substation 1	Unnamed client	nt S\$110m					
Offshore Substation 2	Unnamed client	35110111	2024				
Sofia	RWE Renewables	£600m	2025				
Greater Changhua 2b and 4	Orsted	S\$130m	2025				
Empire Wind 1	Empire Wind (JV between BP and Equinor)	C¢500~	2026				
Empire Wind 2	Empire Wind (JV between BP and Equinor)	S\$500m	2026				
I Jmuiden Ver Beta	TenneT	€2bn	2029-2031				
I Jmuiden Ver Gamma	TenneT	€2bn	2029-2031				
WTIV	Maersk SupplyService	US\$300-500m (est)	2025				
WTIV	Dominion Energy	US\$625m (est)	2024				
	SOURCES: CGS-C	IMB RESEARCH, COMP	PANY REPOR				

				Target	Market							Recurring	Dividend
	Bbg		Price	Price	Сар		P/E (x)		2-year EPS	P/BV	/ (x)	ROE (%)	Yield (%
Company	Ticker	Recom.	(Icl curr)	(Icl curr)	(US\$ m)	CY23F	CY24F	CY25F	CAGR (%)	CY23F	CY24F	CY23F	CY23I
Keppel Corporation	KEP SP	Add	7.11	8.70	9,433	12.8	11.4	10.7	11.8%	1.06	1.02	8.4%	5.0%
Capitaland Investment	CLI SP	Add	3.07	4.30	11,788	20.3	17.0	15.8	37.8%	0.96	0.92	4.9%	3.9%
Integrated global asset managen	nent - big cap	simple a	verage			16.5	14.2	13.2	24.8%	1.01	0.97	6.6%	4.5%
Seatrium Ltd	STM SP	Add	0.12	0.19	5.906	na	30.7	11.9	na	0.95	0.92	-7.8%	0.0%
Singapore offshore - big cap sim		7144	02	00	5,555	na	30.7	11.9	na	0.95	0.92	-7.8%	0.0%
COSCO SHIPPING International S	COS SP	NR	0.13		251								
China CSSC Holdings Ltd	600150 CH	NR NR	29.44	na na	18,611	na 47.2	20.3	na 14.5	na 502.7%	na 2.72	na 2.42	na 5.9%	n 0.7%
China Shipbuilding Industry Co	601989 CH	NR	4.13	na na	13,236	206.5	24.3	15.3	502.7% na	1.13	1.08	0.4%	0.79
CSSC Offshore and Marine Engin	600685 CH	NR	25.55	na	3.796	200.5 na	24.3 na	na	na	na	na	0.4% na	0.57
	YZJSGD SP	Add	1.50	1.96	4,461	8.8	7.7	7.1	20.8%	1.61	1.43	19.8%	4.49
Chinese Shipbuilder simple avera		Auu	1.50	1.90	4,401	87.5	17.4	12.3	261.7%	1.82	1.43	8.7%	1.89
Chinese Shipbunder Shiple aver	aye					07.5	17.4	12.5	201.770	1.02	1.04	0.7 /0	1.07
Korea Shipbuilding & Offshore	009540 KS	Add	113,500	119,000	6,155	30.4	10.5	6.6	na	0.80	0.72	2.7%	0.0%
Hyundai Mipo Dockyard	010620 KS	Reduce	82,000	69,000	2,510	na	23.0	15.0	na	1.56	1.47	-2.1%	0.0%
Samsung Heavy Industries	010140 KS	Add	7,480	10,900	5,044	101.2	23.7	13.7	na	1.80	1.67	1.8%	0.0%
Hanwha Ocean	042660 KS	Hold	24,900	35,300	5,845	na	24.5	13.9	na	1.65	1.55	-8.0%	0.0%
Sejin Heavy Industries Co Ltd	075580 KS	NR	4,755	na	205	16.8	18.2	10.1	11.0%	1.63	1.57	9.8%	3.2%
Korean Shipbuilder simple avera	ge					49.5	20.0	11.9	11.0%	1.49	1.40	0.9%	0.6%
Mitsui E&S Co Ltd	7003 JP	NR	706.0	na	513	4.0	3.8	na	68.0%	0.64	0.58	na	0.1%
Japan Shipbuilder simple averag	е					5.9	3.8	na	68.0%	0.64	0.58	na	0.1%
Brookfield Corp	BN US	NR	40.12	na	63,736	19.9	15.2	12.8	47.2%	1.44	1.42	9.6%	0.7%
US Shipbuilder simple average	2.1.00		.02		00,700	19.9	15.2	12.8	47.2%	1.44	1.42	9.6%	0.7%
CSE Global	CSE SP	Add	0.43	0.57	197	11.7	9.0	7.7	83.1%	1.21	1.14	10.5%	6.5%
SATS Ltd	SATS SP	Add	2.73	3.00	3,064	134.2	42.1	22.3	na	1.89	1.91	1.3%	0.5%
Sembcorp Industries	SCI SP	Add	5.34	6.85	7,153	9.6	10.4	10.3	12.0%	2.04	1.79	23.1%	2.9%
ST Engineering	STE SP	Add	3.82	4.27	8,957	20.6	17.0	14.6	23.8%	4.81	4.45	23.8%	4.29
SIA Engineering	SIE SP	Hold	2.36	2.51	1,995	24.4	20.1	18.4	41.1%	1.55	1.51	6.5%	3.49
Industrial/conglomerate / airport				١ ٧.٥	1,555	40.1	19.7	14.7	40.0%	2.30	2.16	13.0%	3.5%

DATA AS AT 3 JAN 2024 SOURCES: CGS-CIMB RESEARCH ESTIMATES, COMPANY REPORTS, BLOOMBERG Estimates for Not rated companies are based on Bloomberg consensus



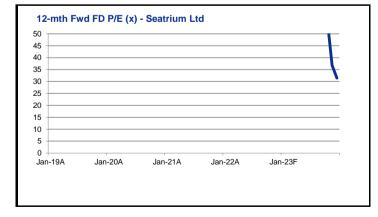
BY THE NUMBERS


(S\$m)	Dec-22A	Dec-23F	Dec-24F	Dec-25F
Total Net Revenues	1,947	5,595	6,887	8,624
Gross Profit	-132	-169	551	1,121
Operating EBITDA	-36	334	866	1,354
Depreciation And Amortisation	-170	-406	-383	-362
Operating EBIT	-206	-73	482	992
Financial Income/(Expense)	-34	-157	-198	-259
Pretax Income/(Loss) from Assoc.	1	-5	0	0
Non-Operating Income/(Expense)	0	0	0	0
Profit Before Tax (pre-EI)	-240	-234	284	733
Exceptional Items	0	0	0	0
Pre-tax Profit	-240	-234	284	733
Taxation	-26	-21	-23	-59
Exceptional Income - post-tax				
Profit After Tax	-266	-255	262	674
Minority Interests	4	5	-6	-15
Preferred Dividends	0	0	0	0
FX Gain/(Loss) - post tax				
Other Adjustments - post-tax				
Net Profit	-261	-251	256	660
Recurring Net Profit	-261	-251	256	660
Fully Diluted Recurring Net Profit	-261	-251	256	660

Balance Sheet				
(S\$m)	Dec-22A	Dec-23F	Dec-24F	Dec-25F
Total Cash And Equivalents	2,091	1,861	1,997	2,675
Total Debtors	572	1,554	1,913	2,396
Inventories	71	466	574	719
Total Other Current Assets	399	2,989	3,528	4,251
Total Current Assets	3,133	6,870	8,012	10,041
Fixed Assets	3,860	5,012	4,729	4,467
Total Investments	257	462	462	462
Intangible Assets	175	3,881	3,881	3,881
Total Other Non-Current Assets	1,677	1,810	1,810	1,810
Total Non-current Assets	5,969	11,165	10,882	10,619
Short-term Debt	1,695	2,051	2,051	2,051
Current Portion of Long-Term Debt				
Total Creditors	1,144	3,976	4,874	6,080
Other Current Liabilities	595	1,377	1,576	1,962
Total Current Liabilities	3,434	7,404	8,501	10,093
Total Long-term Debt	1,662	1,743	1,243	743
Hybrid Debt - Debt Component				
Total Other Non-Current Liabilities	202	504	504	504
Total Non-current Liabilities	1,864	2,246	1,746	1,246
Total Provisions	16	62	62	62
Total Liabilities	5,313	9,712	10,309	11,401
Shareholders' Equity	3,769	8,287	8,543	9,203
Minority Interests	19	36	42	56
Total Equity	3,788	8,323	8,585	9,259

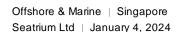
Cash Flow				
(S\$m)	Dec-22A	Dec-23F	Dec-24F	Dec-25F
EBITDA	-36	334	866	1,354
Cash Flow from Invt. & Assoc.				
Change In Working Capital	1,050	-282	179	241
(Incr)/Decr in Total Provisions				
Other Non-Cash (Income)/Expense				
Other Operating Cashflow				
Net Interest (Paid)/Received	19	-157	-198	-259
Tax Paid	-2	-21	-23	-59
Cashflow From Operations	1,031	-126	825	1,278
Capex	-23	-100	-100	-100
Disposals Of FAs/subsidiaries	3	0	0	0
Acq. Of Subsidiaries/investments	-6	0	0	0
Other Investing Cashflow	0	0	0	0
Cash Flow From Investing	-26	-100	-100	-100
Debt Raised/(repaid)	0	-500	-500	-500
Proceeds From Issue Of Shares	0	0	0	0
Shares Repurchased	-0	0	0	0
Dividends Paid	-0	0	0	0
Preferred Dividends				
Other Financing Cashflow				
Cash Flow From Financing	-1	-500	-500	-500
Total Cash Generated	1,005	-726	225	678
Free Cashflow To Equity	1,005	-726	225	678
Free Cashflow To Firm	1,103	110	1,100	1,566

	Dec-22A	Dec-23F	Dec-24F	Dec-25F
Revenue Growth	5%	187%	23%	25%
Operating EBITDA Growth	(97%)	N/A	159%	56%
Operating EBITDA Margin	(1.8%)	6.0%	12.6%	15.7%
Net Cash Per Share (S\$)	-0.24	-0.03	-0.02	-0.00
BVPS (S\$)	0.70	0.12	0.13	0.13
Gross Interest Cover	-1.51	-0.22	1.28	2.56
Effective Tax Rate	0.00%	0.00%	8.00%	8.00%
Net Dividend Payout Ratio	NA	NA	NA	NA
Accounts Receivables Days	97.8	69.3	92.1	91.2
Inventory Days	12.11	17.01	30.04	31.44
Accounts Payables Days	218.1	156.3	250.3	262.0
ROIC (%)	(3.3%)	(1.5%)	4.7%	9.9%
ROCE (%)	(1.4%)	1.1%	5.5%	9.3%
Return On Average Assets	(2.5%)	(0.7%)	2.5%	4.7%





SOURCES: CGS-CIMB RESEARCH, COMPANY REPORTS





DISCLAIMER

The content of this report (including the views and opinions expressed therein, and the information comprised therein) has been prepared by and belongs to CGS-CIMB. Reports relating to a specific geographical area are produced and distributed by the corresponding CGS-CIMB entity as listed in the table below.

This report is not directed to, or intended for distribution to or use by, any person or entity who is a citizen or resident of or located in any locality, state, country or other jurisdiction where such distribution, publication, availability or use would be contrary to law or regulation.

By accepting this report, the recipient hereof represents and warrants that he is entitled to receive such report in accordance with the restrictions set forth below and agrees to be bound by the limitations contained herein (including the "Restrictions on Distributions" set out below). Any failure to comply with these limitations may constitute a violation of law. This publication is being supplied to you strictly on the basis that it will remain confidential. No part of this report may be (i) copied, photocopied, duplicated, stored or reproduced in any form by any means; or (ii) red istributed or passed on, directly or indirectly, to any other person in whole or in part, for any purpose without the prior written consent of CGS-CIMB.

The information contained in this research report is prepared from data believed to be correct and reliable at the time of is sue of this report. CGS-CIMB may or may not issue regular reports on the subject matter of this report at any frequency and may cease to do so or change the periodicity of reports at any time. CGS-CIMB has no obligation to update this report in the event of a material change to the information contained in this report. CGS-CIMB does not accept any obligation to (i) check or ensure that the contents of this report remain current, reliable or relevant, (ii) ensure that the content of this report constitutes all the information a prospective investor may require, (iii) ensure the adequacy, accuracy, completeness, reliability or fairness of any views, opinions and information, and accordingly, CGS-CIMB, its affiliates and related persons including CGS International Holdings Limited ("CGSIHL") and its related corporations (and their respective directors, associates, connected persons and/or employees) shall not be liable in any manner whatsoever for any consequences (including but not limited to any direct, indirect or consequential losses, loss of profits and damages) of any reliance thereon or usage thereof. In particular, CGS-CIMB disclaims all responsibility and liability for the views and opinions set out in this report.

Unless otherwise specified, this report is based upon sources which CGS-CIMB considers to be reasonable. Such sources will, unless otherwise specified, for market data, be market data and prices available from the main stock exchange or market where the relevant security is listed, or, where appropriate, any other market. Information on the accounts and business of company(ies) will generally be based on published statements of the company(ies), information disseminated by regulatory information services, other publicly available information and information resulting from our research.

Whilst every effort is made to ensure that statements of facts made in this report are accurate, all estimates, projections, forecasts, expressions of opinion and other subjective judgments contained in this report are based on assumptions considered to be reasonable as of the date of the document in which they are contained and must not be construed as a representation that the matters referred to therein will occur. Past performance is not a reliable indicator of future performance. The value of investments may go down as well as up and those investing may, depending on the investments in question, lose more than the initial investment. No report shall constitute an offer or an invitation by or on behalf of C GS-CIMB or any of its affiliates (including CGSIHL and its related corporations) to any person to buy or sell any investments.

CGS-CIMB, its affiliates and related corporations (including CGSIHL and its related corporations) and/or their respective directors, associates, connected parties and/or employees may own or have positions in securities of the company(ies) covered in this research report or any securities related thereto and may from time to time add to or dispose of, or may be materially interested in, any such securities. Further, CGS-CIMB, its affiliates and their respective related corporations (including CGSIHL and its related corporations) do and seek to do business with the company(ies) covered in this research report and may from time to time act as market maker or have assumed an underwriting commitment in securities of such company(ies), may sell them to or buy them from customers on a principal basis and may also perform or seek to perform significant investment banking, advisory, underwriting or placement services for or relating to such company(ies) as well as solicit such investment, advisory or other services from any entity mentioned in this report.

CGS-CIMB or its affiliates (including CGSIHL and its related corporations) may enter into an agreement with the company(ies) covered in this report relating to the production of research reports. CGS-CIMB may disclose the contents of this report to the company(ies) covered by it and may have amended the contents of this report following such disclosure.

The analyst responsible for the production of this report hereby certifies that the views expressed herein accurately and exclusively reflect his or her personal views and opinions about any and all of the issuers or securities analysed in this report and were prepared independently and autonomously. No part of the compensation of the analyst(s) was, is, or will be directly or indirectly related to the inclusion of specific recommendations(s) or view(s) in this report. The analyst(s) who prepared this research report is prohibited from receiving any compensation, incentive or bonus based on specific investment banking transactions or for providing a specific recommendation for, or view of, a particular company. Information barriers and other arrangements may be established where necessary to prevent conflicts of interests arising. However, the analyst(s) may receive compensation that is based on his/their coverage of company(ies) in the performance of his/their duties or the performance of his/their recommendations and the research personnel involved in the preparation of this report may also participate in the solicitation of the businesses as described above. In reviewing this research report, an investor should be aware that any or all of the foregoing, among other things, may give rise to real or potential conflicts of interest. Additional information is, subject to the duties of confidentiality, available on request.

Reports relating to a specific geographical area are produced by the corresponding CGS-CIMB entity as listed in the table below. The term "CGS-CIMB" shall denote, where appropriate, the relevant entity distributing or disseminating the report in the particular jurisdiction referenced below, or, in every other case except as otherwise stated herein, CGS-CIMB Securities International Pte. Ltd. and its affiliates, subsidiaries and related corporations.



Offshore & Marine | Singapore Seatrium Ltd | January 4, 2024

Country	CGS-CIMB Entity	Regulated by
Hong Kong	CGS-CIMB Securities (Hong Kong) Limited	Securities and Futures Commission Hong Kong
Indonesia	PT CGS-CIMB Sekuritas Indonesia	Financial Services Authority of Indonesia
Malaysia	CGS-CIMB Securities Sdn. Bhd.	Securities Commission Malaysia
Singapore	CGS-CIMB Securities (Singapore) Pte. Ltd.	Monetary Authority of Singapore
South Korea	CGS-CIMB Securities (Hong Kong) Limited, Korea Branch	Financial Services Commission and Financial Supervisory Service
Thailand	CGS-CIMB Securities (Thailand) Co. Ltd.	Securities and Exchange Commission Thailand

Other Significant Financial Interests:

- (i) As of January 3, 2024 CGS-CIMB has a proprietary position in the securities (which may include but not be limited to shares, warrants, call warrants and/or any other derivatives) in the following company or companies covered or recommended in this report:
- (a) Seatrium Ltd
- (ii) Analyst Disclosure: As of January 4, 2024, the analyst(s) who prepared this report, and the associate(s), has / have an interest in the securities (which may include but not be limited to shares, warrants, call warrants and/or any other derivatives) in the following company or companies covered or recommended in this report:

(a) -

This report does not purport to contain all the information that a prospective investor may require. Neither CGS-CIMB nor any of its affiliates (including CGSIHL and its related corporations) make any guarantee, representation or warranty, express or implied, as to the adequacy, accuracy, completeness, reliability or fairness of any such information and opinion contained in this report. Neither CGS-CIMB nor any of its affiliates nor their related persons (including CGSIHL and its related corporations) shall be liable in any manner whatsoever for any consequences (including but not limited to any direct, indirect or consequential losses, loss of profits and damages) of any reliance thereon or usage thereof.

This report is general in nature and has been prepared for information purposes only. It is intended for circulation amongst CGS-CIMB's clients generally and does not have regard to the specific investment objectives, financial situation and the particular needs of any specific person who may receive this report. The information and opinions in this report are not and should not be construed or considered as an offer, recommendation or solicitation to buy or sell the subject securities, related investments or other financial instruments or any derivative instrument, or any rights pertaining thereto. Investors are advised to make their own independent evaluation of the information contained in this research report, consider their own individual investment objectives, financial situation and particular needs and consult their own professional and financial advisers as to the legal, business, financial, tax and other aspects before participating in any transaction in respect of the securities of company(ies) covered in this research report. The securities of such company(ies) may not be eliqible for sale in all jurisdictions or to all categories of investors.

Restrictions on Distributions

Australia: Despite anything in this report to the contrary, this research is provided in Australia by CGS-CIMB Securities (Singapore) Pte. Ltd. and CGS-CIMB Securities (Hong Kong) Limited. This research is only available in Australia to persons who are "wholesale clients" (within the meaning of the Corporations Act 2001 (Cth) and is supplied solely for the use of such wholesale clients and shall not be distributed or passed on to any other person. You represent and warrant that if you are in Australia, you are a "wholesale client". This research is of a general nature only and has been prepared without taking into account the objectives, financial situation or needs of the individual recipient. CGS-CIMB Securities (Singapore) Pte. Ltd. and CGS-CIMB Securities (Hong Kong) Limited do not hold, and are not required to hold an Australian financial services license. CGS-CIMB Securities (Singapore) Pte. Ltd. and CGS-CIMB Securities (Hong Kong) Limited rely on "passporting" exemptions for entities appropriately licensed by the Monetary Authority of Singapore (under ASIC Class Order 03/1102) and the Securities and Futures Commission in Hong Kong (under ASIC Class Order 03/1103).

Canada: This research report has not been prepared in accordance with the disclosure requirements of Dealer Member Rule 3400 – Research Restrictions and Disclosure Requirements of the Investment Industry Regulatory Organization of Canada. For any research report distributed by CIBC, further disclosures related to CIBC conflicts of interest can be found at https://researchcentral.cibcwm.com.

China: For the purpose of this report, the People's Republic of China ("PRC") does not include the Hong Kong Special Administrative Region, the Macau Special Administrative Region or Taiwan. The distributor of this report has not been approved or licensed by the China Securities Regulatory Commission or any other relevant regulatory authority or governmental agency in the PRC. This report contains only marketing information. The distribution of this report is not an offer to buy or sell to any person within or outside PRC or a solicitation to any person within or outside of PRC to buy or sell any instruments described herein. This report is being issued outside the PRC to a limited number of institutional investors and may not be provided to any person other than the original recipient and may not be reproduced or used for any other purpose.

France: Only qualified investors within the meaning of French law shall have access to this report. This report shall not be considered as an offer to subscribe to, or used in connection with, any offer for subscription or sale or marketing or direct or indirect distribution of financial instruments and it is not intended as a solicitation for the purchase of any financial instrument.

Germany: This report is only directed at persons who are professional investors as defined in sec 31a(2) of the German Securities Trading Ad (WpHG). This publication constitutes research of a non-binding nature on the market situation and the investment instruments cited here at the time of the publication of the information.

The current prices/yields in this issue are based upon closing prices from Bloomberg as of the day preceding publication. Ple ase note that neither the German Federal Financial Supervisory Agency (BaFin), nor any other supervisory authority exercises any control over the content of this report. **Hong Kong:** This report is issued and distributed in Hong Kong by CGS-CIMB Securities (Hong Kong) Limited ("CHK") which is licensed in Hong Kong by the Securities and Futures Commission for Type 1 (dealing in securities) and Type 4 (advising on securities) activities. Any investors wishing to purchase or otherwise deal in the securities covered in this report should contact the Head of Sales at CGS-CIMB Securities (Hong Kong) Limited. The views and opinions in this research report are our own as of the date hereof and are subject to change. If the Financial Services and Markets Act of the United Kingdom or the rules of the Financial Conduct Authority apply to a recipient, our obligations owed to such recipient therein are unaffected. CHK has no obligation to update its opinion or the information in this research report.



Offshore & Marine | Singapore Seatrium Ltd | January 4, 2024

This publication is strictly confidential and is for private circulation only to clients of CHK.

CHK does not make a market on other securities mentioned in the report.

Indonesia: This report is issued and distributed by PT CGS-CIMB Sekuritas Indonesia ("CGS-CIMB Indonesia"). The views and opinions in this research report are our own as of the date hereof and are subject to change. CGS-CIMB Indonesia has no obligation to update its opinion or the information in this research report. This report is for private circulation only to clients of CGS-CIMB Indonesia. Neither this report nor any copy hereof may be distributed in Indonesia or to any Indonesian citizens wherever they are domiciled or to Indonesian residents except in compliance with applicable Indonesian capital market laws and regulations.

This research report is not an offer of securities in Indonesia. The securities referred to in this research report have not been registered with the Financial Services Authority (Otoritas Jasa Keuangan) pursuant to relevant capital market laws and regulations, and may not be offered or sold within the territory of the Republic of Indonesia or to Indonesian citizens through a public offering or in circumstances which constitute an offer within the meaning of the Indonesian capital market law and regulations.

Ireland: CGS-CIMB is not an investment firm authorised in the Republic of Ireland and no part of this document should be construed as CGS-CIMB acting as, or otherwise claiming or representing to be, an investment firm authorised in the Republic of Ireland.

Malaysia: This report is distributed in Malaysia by CGS-CIMB Securities Sdn. Bhd. ("CGS-CIMB Malaysia") solely for the benefit of and for the exclusive use of our clients. Recipients of this report are to contact CGS-CIMB Malaysia, at Level 29, Menara Aras Raya, No. 11, Jalan Raja Laut, 50350 Kuala Lumpur, Malaysia, in respect of any matters arising from or in connection with this report. CGS-CIMB Malaysia has no obligation to update, revise or reaffirm its opinion or the information in this research report after the date of this report.

New Zealand: In New Zealand, this report is for distribution only to persons who are wholesale clients pursuant to section 5C of the Financial Advisers Act 2008.

Singapore: This report is issued and distributed by CGS-CIMB Securities (Singapore) Pte Ltd ("CGS-CIMB Singapore"). CGS-CIMB Singapore is a capital markets services licensee under the Securities and Futures Act 2001. Accordingly, it is exempted from the requirement to hold a financial adviser's licence under the Financial Advisers Act, 2001 ("FAA") for advising on investment products, by issuing or promulgating research analyses or research reports, whether in electronic, print or other form. CGS-CIMB Singapore is subject to the applicable rules under the FAA unless it is able to avail itself to any prescribed exemptions.

Recipients of this report are to contact CGS-CIMB Singapore, 10 Marina Boulevard, Marina Bay Financial Centre Tower 2, #09-01, Singapore 018983 in respect of any matters arising from, or in connection with this report. CGS-CIMB Singapore has no obligation to update its opinion or the information in this research report. This publication is strictly confidential and is for private circulation only. If you have not been sent this report by CGS-CIMB Singapore directly, you may not rely, use or disclose to anyone else this report or its contents.

If the recipient of this research report is not an accredited investor, expert investor or institutional investor, CGS-CIMB Singapore accepts legal responsibility for the contents of the report without any disclaimer limiting or otherwise curtailing such legal responsibility. If the recipient is an accredited investor, expert investor or institutional investor, the recipient is deemed to acknowledge that CGS-CIMB Singapore is exempt from certain requirements under the FAA and its attendant regulations, and as such, is exempt from complying with the following:

- (a) Section 34 of the FAA (obligation to disclose product information);
- (b) Section 36 (duty not to make recommendation with respect to any investment product without having a reasonable basis where you may be reasonably expected to rely on the recommendation) of the FAA;
- (c) MAS Notice on Information to Clients and Product Information Disclosure [Notice No. FAA-N03];
- (d) MAS Notice on Recommendation on Investment Products [Notice No. FAA-N16];
- (e) Section 45 (obligation on disclosure of interest in specified products), and
- (f) any other laws, regulations, notices, directive, guidelines, circulars and practice notes which are relates to the above, to the extent permitted by applicable laws, as may be amended from time to time, and any other laws, regulations, notices, directive, guidelines, circulars, and practice notes as we may notify you from time to time. In addition, the recipient who is an accredited investor, expert investor or institution all investor acknowledges that as CGS-CIMB Singapore is exempt from Section 36 of the FAA, the recipient will also not be able to file a civil claim against CGS-CIMB Singapore for any loss or damage arising from the recipient's reliance on any recommendation made by CGS-CIMB Singapore which would otherwise be a right that is available to the recipient under Section 36 of the FAA.

CGS-CIMB Singapore, its affiliates and related corporations, their directors, associates, connected parties and/or employees may own or have positions in specified products of the company(ies) covered in this research report or any specified products related thereto and may from time to time add to or dispose of, or may be materially interested in, any such specified products. Further, CGS-CIMB Singapore, its affiliates and its related corporations do and seek to do business with the company(ies) covered in this research report and may from time to time act as market maker or have assumed an underwriting commitment in specified products of such company(ies), may sell them to or buy them from customers on a principal basis and may also perform or seek to perform significant investment banking, advisory, underwriting or placement services for or relating to such company(ies) as well as solicit such investment, advisory or other services from any entity mentioned in this report.

CGS-CIMB Singapore does not make a market on the securities mentioned in the report.

South Korea: This report is issued and distributed in South Korea by CGS-CIMB Securities (Hong Kong) Limited, Korea Branch ("CGS-CIMB Korea") which is licensed as a cash equity broker, and regulated by the Financial Services Commission and Financial Supervisory Service of Korea. In South Korea, this report is for distribution only to professional investors under Article 9(5) of the Financial Investment Services and Capital Market Act of Korea ("FSCMA").

Spain: This document is a research report and it is addressed to institutional investors only. The research report is of a general nature and not personalised and does not constitute investment advice so, as the case may be, the recipient must seek proper advice before adopting any investment decision. This document does not constitute a public offering of securities.

CGS-CIMB is not registered with the Spanish Comision Nacional del Mercado de Valores to provide investment services.

Sweden: This report contains only marketing information and has not been approved by the Swedish Financial Supervisory Authority. The distribution of this report is not an offer to sell to any person in Sweden or a solicitation to any person in Sweden to buy any instruments described herein and may



Offshore & Marine | Singapore Seatrium Ltd | January 4, 2024

not be forwarded to the public in Sweden.

Switzerland: This report has not been prepared in accordance with the recognized self-regulatory minimal standards for research reports of banks issued by the Swiss Bankers' Association (Directives on the Independence of Financial Research).

Thailand: This report is issued and distributed by CGS-CIMB Securities (Thailand) Co. Ltd. ("CGS-CIMB Thailand") based upon sources believed to be reliable (but their accuracy, completeness or correctness is not guaranteed). The statements or expressions of opinion herein were arrived at after due and careful consideration for use as information for investment. Such opinions are subject to change without notice and CGS-CIMB Thailand has no obligation to update its opinion or the information in this research report.

Corporate Governance Report (CGR): (Thai CGR and Anti-Corruption of Thai Listed Companies - Click here)

The disclosure of the survey result of the Thai Institute of Directors Association ("IOD") regarding corporate governance is made pursuant to the policy of the Office of the Securities and Exchange Commission. The survey of the IOD is based on the information of a company listed on the Stock Exchange of Thailand and the Market for Alternative Investment disclosed to the public and able to be accessed by a general public investor. The result, therefore, is from the perspective of a third party. It is not an evaluation of operation and is not based on inside information.

The survey result is as of the date appearing in the Corporate Governance Report of Thai Listed Companies. As a result, the survey result may be changed after that date. CGS-CIMB Thailand does not confirm nor certify the accuracy of such survey result.

Score Range:	90 - 100	80 – 89	70 - 79	Below 70	No Survey Result
Description:	Excellent	Very Good	Good	N/A	N/A

United Arab Emirates: The distributor of this report has not been approved or licensed by the UAE Central Bank or any other relevant licensing authorities or governmental agencies in the United Arab Emirates. This report is strictly private and confidential and has not been reviewed by, deposited or registered with UAE Central Bank or any other licensing authority or governmental agencies in the United Arab Emirates. This report is being issued outside the United Arab Emirates to a limited number of institutional investors and must not be provided to any person other than the original recipient and may not be reproduced or used for any other purpose. Further, the information contained in this report is not intended to lead to the sale of investments under any subscription agreement or the conclusion of any other contract of whatsoever nature within the territory of the United Arab Emirates.

United Kingdom and European Economic Area (EEA): In the United Kingdom and European Economic Area, this material is also being distributed by CGS-CIMB Securities (UK) Limited ("CGS-CIMB UK"). CGS-CIMB UK is authorized and regulated by the Financial Conduct Authority and its registered office is at 53 New Broad Street, London EC2M 1JJ. The material distributed by CGS-CIMB UK has been prepared in accordance with CGS-CIMB's policies for managing conflicts of interest arising as a result of publication and distribution of this material. This material is for distribution only to, and is solely directed at, selected persons on the basis that those persons: (a) are eligible counterparties and professional clients of CGS-CIMB UK; (b) have professional experience in matters relating to investments falling within Article 19(5) of the Financial Services and Markets Act 2000 (Financial Promotion) Order 2005 (as amended, the "Order"), (c) fall within Article 49(2)(a) to (d) ("high net worth companies, unincorporated associations etc") of the Order; (d) are outside the United Kingdom subject to relevant regulation in each jurisdiction, material(all such persons together being referred to as "relevant persons"). This material is directed only at relevant persons and must not be acted on or relied on by persons who are not relevant persons. Any investment or investment activity to which this material relates is available only to relevant persons and will be engaged in only with relevant persons.

This material is categorised as non-independent for the purposes of CGS-CIMB UK and therefore does not provide an impartial or objective assessment of the subject matter and does not constitute independent research. Consequently, this material has not been prepared in accordance with legal requirements designed to promote the independence of research and will not be subject to any prohibition on dealing ahead of the dissemination of research. Therefore, this material is considered a marketing communication.

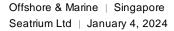
United States: This research report is distributed in the United States of America by CGS-CIMB Securities (USA) Inc, a U.S. registered broker-dealer and an affiliate of CGS-CIMB Securities Sdn. Bhd., CGS-CIMB Securities (Singapore) Pte Ltd, PT CGS-CIMB Sekuritas Indonesia, CGS-CIMB Securities (Thailand) Co. Ltd and CGS-CIMB Securities (Hong Kong) Limited and is distributed solely to persons who qualify as "U.S. Institutional Investors" as defined in Rule 15a-6 under the Securities and Exchange Act of 1934. This communication is only for Institutional Investors whose ordinary business activities involve investing in shares, bonds, and associated securities and/or derivative securities and who have professional experience in such investments. Any person who is not a U.S. Institutional Investor or Major Institutional Investor must not rely on this communication. The delivery of this research report to any person in the United States of America is not a recommendation to effect any transactions in the securities discussed herein, or an endorsement of any opinion expressed herein. CGS-CIMB Securities (USA) Inc, is a FINRA/SIPC member and takes responsibility for the content of this report. For further information or to place an order in any of the above-mentioned securities please contact a registered representative of CGS-CIMB Securities (USA) Inc.

CGS-CIMB Securities (USA) Inc. does not make a market on other securities mentioned in the report.

CGS-CIMB Securities (USA) Inc. has not managed or co-managed a public offering of any of the securities mentioned in the past 12 months. CGS-CIMB Securities (USA) Inc. has not received compensation for investment banking services from any of the company mentioned in the past 12 months.

CGS-CIMB Securities (USA) Inc. neither expects to receive nor intends to seek compensation for investment banking services from any of the company mentioned within the next 3 months.

United States Third-Party Disclaimer: If this report is distributed in the United States of America by Raymond James & Associates, Inc ("RJA"), this report is third-party research prepared for and distributed in the United States of America by RJApursuant to an arrangement between RJA and CGS-CIMB Securities International Pte. Ltd. ("CGS-CIMB"). CGS-CIMB is not an affiliate of RJA. This report is distributed solely to persons who qualify as "U.S. Institutional Investors" or as "Major U.S. Institutional Investors" as defined in Rule 15a-6 under the Securities and Exchange Act of 1934, as amended. This communication is only for U.S. Institutional Investors or Major U.S. Institutional Investor whose ordinary business activities involve investing in shares, bonds, and associated securities and/or derivative securities and who have professional experience in such investments. Any person who is not a U.S. Institutional Investor or Major U.S. Institutional Investor must not rely on this communication. The delivery of this report to any person in the U.S. is not a recommendation to effect any transactions in the securities discussed herein, or an endorsement of any opinion expressed herein. If you are receiving this report in the U.S from RJA, a FINRA/SIPC member, it takes responsibility for the content of this report. For





0.200

0.180 0.160 0.140 0.120 0.100 0.080

Add

Jan-21

further information or to place an order in any of the above-mentioned securities please contact a registered representative of CGS-CIMB Securities (USA) Inc. or RJA. https://raymondjames.com/InternationalEquityDisclosures

Other jurisdictions: In any other jurisdictions, except if otherwise restricted by laws or regulations, this report is only for distribution to professional, institutional or sophisticated investors as defined in the laws and regulations of such jurisdictions.

•	g ,		
Distribution of stock ratings and investment banking clients for quarter ended on 30 September 2023			
634 companies under coverage for quarter ended on 30 September 2023			
	Rating Distribution (%)	Investment Banking clients (%)	
Add	66.7%	0.9%	
Hold	23.7%	0.0%	
Reduce	9.6%	0.2%	

Spitzer Chart for stock being researched (2 year data)

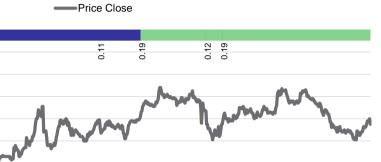
Jul-21

0.09

Hold

Jan-22

Seatrium Ltd (STM SP)



Jan-23

Not Rated

Jul-23

Reduce

Recommendation	n Framework
Stock Ratings	Definition:
Add	The stock's total return is expected to exceed 10% over the next 12 months.
Hold	The stock's total return is expected to be between 0% and positive 10% over the next 12 months.
Reduce	The stock's total return is expected to fall below 0% or more over the next 12 months.
	turn of a stock is defined as the sum of the: (i) percentage difference between the target price and the current price and (ii) the forward net stock. Stock price targets have an investment horizon of 12 months.
Sector Ratings	Definition:
Overweight	An Overweight rating means stocks in the sector have, on a market cap-weighted basis, a positive absolute recommendation.
Neutral	A Neutral rating means stocks in the sector have, on a market cap-weighted basis, a neutral absolute recommendation.
Underweight	An Underweight rating means stocks in the sector have, on a market cap-weighted basis, a negative absolute recommendation.
Country Ratings	Definition:
Overweight	An Overweight rating means investors should be positioned with an above-market weight in this country relative to benchmark.
Neutral	A Neutral rating means investors should be positioned with a neutral weight in this country relative to benchmark.
Underweight	An Underweight rating means investors should be positioned with a below-market weight in this country relative to benchmark.

Jul-22